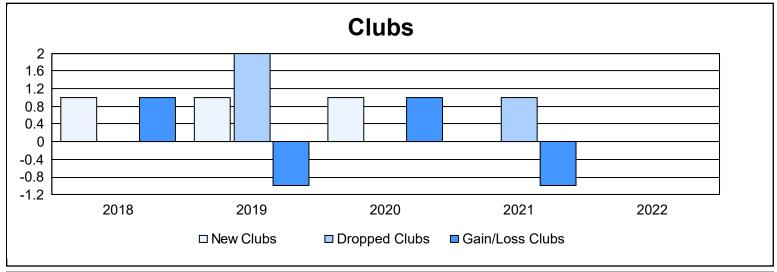
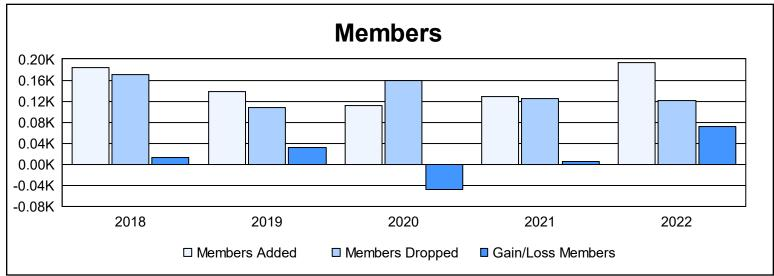
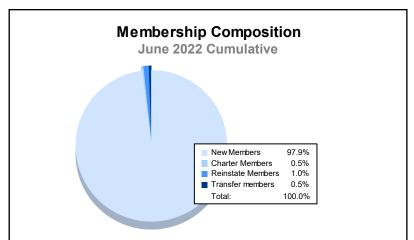
District 44 H

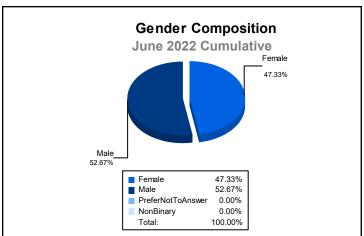
As of June 2022 Cumulative

Year	New Clubs	Dropped Clubs	Gain/ Loss Clubs	New Members	Charter Members	Reinstate Members	Transfer Members	Total Member Added	Total Members Dropped	Gain/ Loss Members
2017-2018	1	0	1	139	34	1	9	183	170	13
2018-2019	1	2	-1	102	28	3	6	139	107	32
2019-2020	1	0	1	72	24	12	3	111	159	-48
2020-2021	0	1	-1	113	4	5	7	129	124	5
2021-2022	0	0	0	190	1	2	1	194	122	72
Average	1	1	0	123	18	5	5	151	136	15









MBR0065 Page 2 of 2 8/10/2022 3:05:19PM